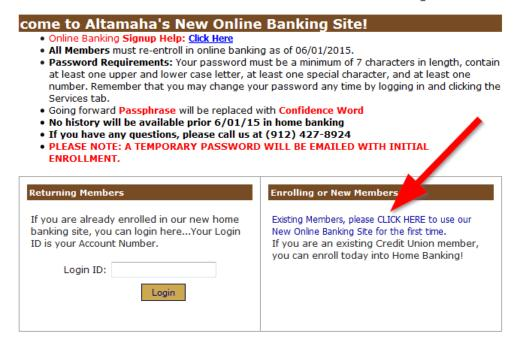
If Enrolling in Online Banking for the first time, the following steps will need to be completed:

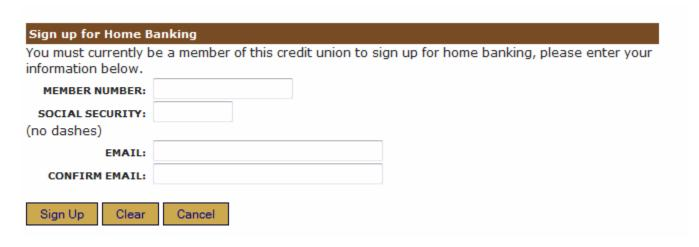
- 1. Go to http://www.altamaha.org and click the link provided on the Credit Union's web page to log into the NEW Online Banking site. The new site is shown in step 2 below. Note: Please do not use a previously saved favorite or link to get to the new Online Banking site.
- 2. First time users (or members who are new to this Online Banking site) will need to select "CLICK HERE".

### Welcome to Altamaha Federal Credit Union Home Banking!

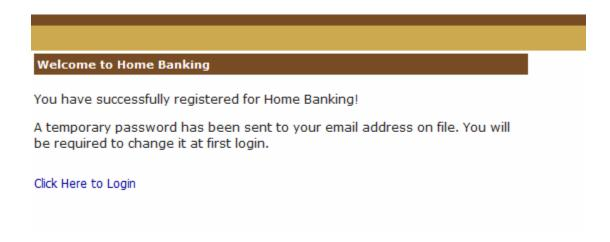


3. Enter your member account number, email address and birth date. Click the box to acknowledge that you have read and agree to the terms of the Online Banking disclosure. Then click the box labeled "Sign Up".



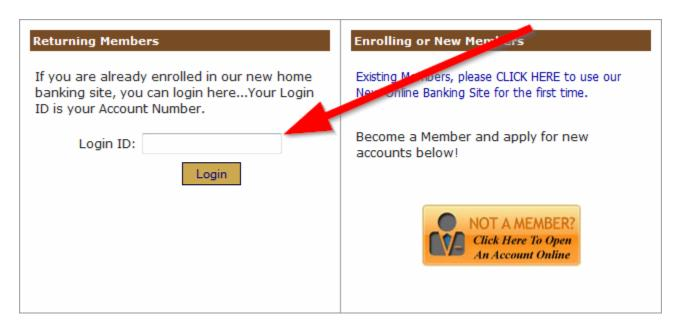


4. Obtain your temporary password from your email address that you specified in the above screen. Then press "Click Here to Log In".



5. After pressing 'Click Here to Login', a screen will appear for you to enter your Login ID. This is your member account number. Once you have entered your Login ID, press the Login button.







6. You will be prompted to answer a series of <a href="three-authentication">three authentication</a> questions and enter a "confidence word". This is a word or phrase that will show on your log-in screen to let you know that you have come to the authentic Rimrock Credit Union online banking site. Please note that answers to your authentication questions are case sensitive.

	Enrollment	
drop-down menus contains eigh	entication questions and confidence word. Each on t questions and you must select and answer one onfidence word. These extra validations will ens line banking site.	e from each
AUTHENTICATION QUESTION 1	What is the name of your first pet?	▼
ANSWER		
ANSWER AUTHENTICATION QUESTION 2	Where did you meet your spouse for the first time?	•
	Where did you meet your spouse for the first time?	•
AUTHENTICATION QUESTION 2	Where did you meet your spouse for the first time?  In what year (YYYY) did you graduate from high scho	
AUTHENTICATION QUESTION 2 ANSWER		

<u>Remember me on this computer:</u> This should be selected on the primary (non public) computer the member will be accessing HB with. Going forward if you log-in from another computer, the system will prompt you to answer one of your chosen Authentication Questions to verify your identity.

After all information has been entered, press the "Save" button.



Your Confidence word has now been set. Select "Click Here to Login" to proceed to the login page where you will now see your newly chosen confidence word.

### Request Successful. Thank you.

Your confidence word has been set. Please store in a safe place.

Click Here to Login

7. You will now be returned to the login page to verify your Confidence Word and enter your Password. Enter the password that you received in your <a href="mailto:ema

### Verify Confidence Word and Enter Password

Please enter the Login ID name and Password.

### lcome to Altamaha's New Online Banking Site!

- Online Banking Signup Help: Click Here
- All Members must re-entroll in online banking as of 06/01/2015.
- Password Requirements: Your password must be a minimum of 7 characters in length, contain
  at least one upper and lower case letter, and at least one number. Remember that you may
  change your password any time by logging in and clicking the Services tab.
- If you have any questions, please call us at (912) 427-8924
- PLEASE NOTE: A TEMPORARY PASSWORD WILL BE EMAILED WITH INITIAL ENROLLMENT.

# To enhance the security of your account we will display a confidence word and ask you to enter your password. If the confidence word is not what you selected during enrollment, DO NOT login and call Service Plus immediately to report the incident. Confidence Word: bsdc Password: Login Return Forgot Your Password?

### **Enrolling or New Members**

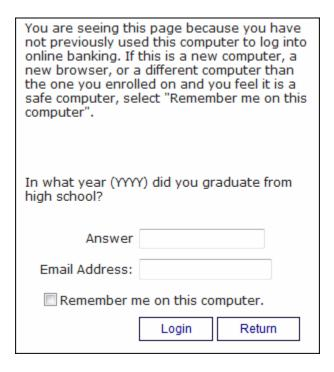
Existing Members, please CLICK HERE to use our New Online Banking Site for the first time.

Become a Member and apply for new accounts below!



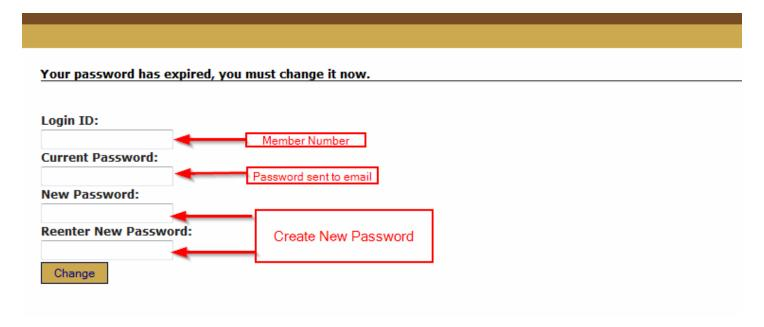


**Note:** If you did not select "Remember me on this computer" in a previous screen, a Security Check will be performed and you will be prompted to answer one of the questions selected above along with inputting your email address:



8. The next step is to select a new password. **Password Requirements:** Password must be a minimum of 7 characters in length, contain at least one upper and lower case letter, and at least one number.

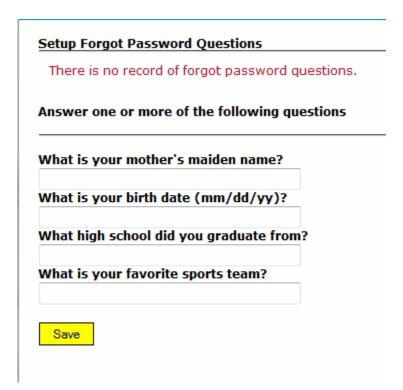




9. Once you have chosen your new password, the following screen will be displayed for you to set up Forgot Password Questions. These are different from the MFA questions answered earlier. Answers to these questions are case sensitive.

The purpose of these questions is to provide a way for you to reset your password. In future when logging in and you are having trouble remembering your password, please click on the "Forgot Your Password?" link below the Login button. You will then have to correctly answer the Forgot Password Questions in order to be sent a new temporary password. **Please note** that after 5 unsuccessful attempts to enter your correct password, you will be locked out and will need to call the credit union during normal business hours.





10. Once you have saved your answers, you will be directed to your Online Banking Account:

