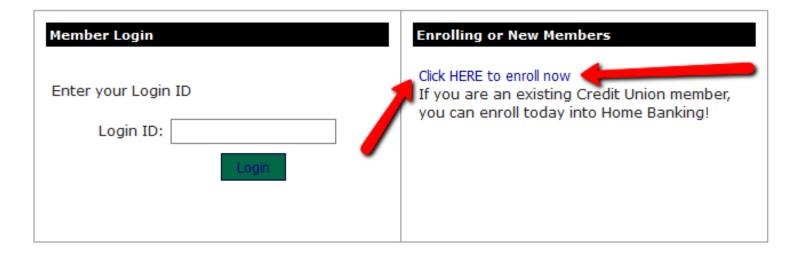
# Memorial Health Credit Union

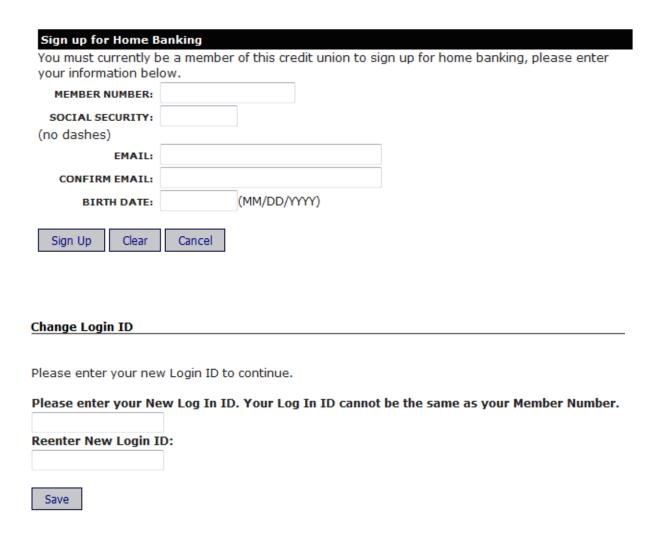
## Step-by-Step Online Banking Walkthrough Guide

When enrolling in Online Banking for the first time, the following steps will need to be completed:

- Go to Memorial Health Credit Union's website and click the link provided on the Credit Union's web page to log
  into the Online Banking site. Note: Do not use a previously saved favorite or link to get to the new Online
  Banking site.
- 2. Select "Click HERE to enroll now".



3. Enter your member number, social security number, email address and birth date. Click on the box labled "Sign Up". You will then be prompted to change your login ID.



4. At this point, a temporary password has been sent to the above entered email (you may have to checkyour spam/junk folder if you can't find it). Press "Click Here to Log In" to advance on.

### Welcome to Home Banking

You have successfully registered for Home Banking!

A temporary password has been sent to your email address on file. You will be required to change it at first login.

Click Here to Login



5. You will be routed back to the main screen. Enter your Login ID and press the "Login" button.



6. You will be prompted to answer a series of three authentication questions and enter a confidence word.

Select your authentication questions, answers, and a confidence word. Each of the three drop-down menus contains eight questions and you MUST SELECT AND ANSWER ALL THREE. **Please note that answers to your authentication questions are case sensitive**. Next, choose a confidence word (can be anything you make up). These extra validations will ensure you have connected to the authorized Memorial Health Credit Union Online Banking site.

Remember me on this computer: If you mark this box, the site will recognize the computer you are using in the future and you will not be asked authentication questions (mark if you are on a trusted computer).

After all information has been entered, press the "Save" button.

#### **Enrollment**

Now select your authentication questions, answers and a confidence word. Each of the three drop-down menus contains eight questions and you MUST SELECT AND ANSWER ALL THREE. Then you must choose a confidence word. These extra validations will ensure you have connected to the authorized online banking site.

AUTHENTICATION QUESTION 1	What is the name of your first pet?  ▼	
ANSWER		
	Where did you must your spaying for the first time?	
AUTHENTICATION QUESTION 2	Where did you meet your spouse for the first time?  ▼	
ANSWER		
<b>AUTHENTICATION QUESTION 3</b>	In what year (YYYY) did you graduate from high school?	•
ANSWER		
CONFIDENCE WORD		
Remember me on this comput	ter.	
Save Return		

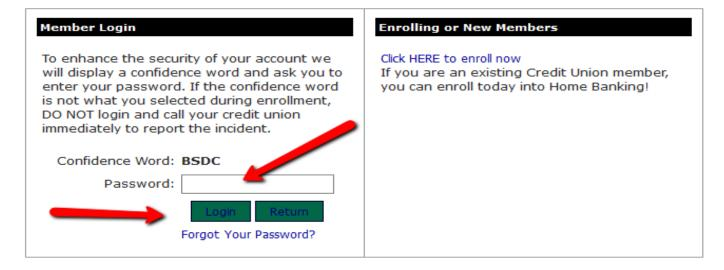


7. Your questions and confidence word have now been set. Select "Click Here to Login" to proceed to the login page where you will now see your newly chosen confidence word.

#### Request Successful. Thank you.

Your confidence word has been set. Please store in a safe place. Click Here to Login

8. You will now be returned to the login page. Verify your confidence word and enter your temporary password (the one sent via email) and press "Login".



9. The next step is to select a new password. Password Requirements: Password must be a minimum of 8 characters in length, contain at least one upper and lower case letter, a number, and at least 1 special character (! @#\$%).

Your password has expired, you must change it now.



11. Once you have created your new password, you will be directed to login into your new Online Banking Account!



