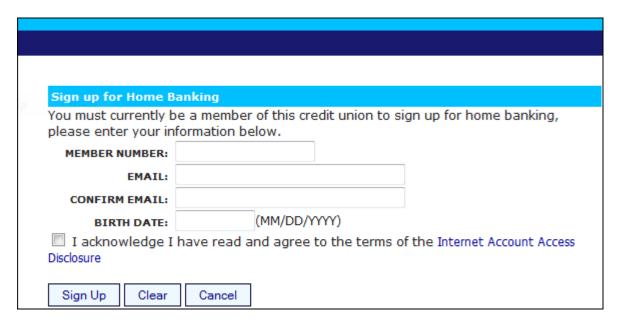
If Enrolling in Online Banking for the first time, the following steps will need to be completed:

- 1. Go to https://www.sufcu.org and click the link provided on the Credit Union's web page to log into the NEW Online Banking site. The new site is shown in step 2 below. Note: Please do not use a previously saved favorite or link to get to the new Online Banking site.
- 2. First time users (or members who are new to this Online Banking site) will need to select "CLICK HERE".

Welcome to Sterling United Federal Credit Union Home Banking Welcome to Sterling United's New Online Banking Site! Online Banking Signup Help: Click Here • All Members must re-entroll in online banking as of 12/01/2014. Password Requirements: Your password must be a minimum of 8 characters in length, contain at least one upper and lower case letter, and at least one number. Remember that you may change your password any time by logging in and clicking the Services tab. Account History will begin as of 12/1/2014. • If you have any questions, please call us at (812)425-0111 Member Login **Enrolling or New Members** If you are already enrolled in our new home Existing Members, please CLICK HERE to use our banking site, you can login here...Your Login New Online Banking Site for the first time. ID is your Account Number. Become a Member and apply for new accounts below! Login ID is your account number. Login ID: Password: NOT A MEMBER? Click Here To Open Login An Account Online Forgot Your Password?



3. Enter your member account number, email address and birth date. Click the box to acknowledge that you have read and agree to the terms of the Online Banking disclosure. Then click the box labeled "Sign Up".

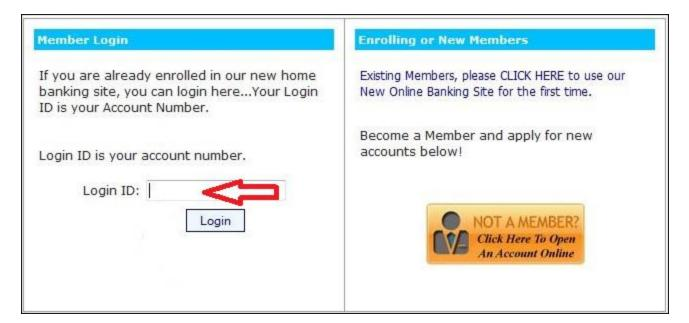


4. Obtain your temporary password from your email address that you specified in the above screen. Then press "Click Here to Log In".



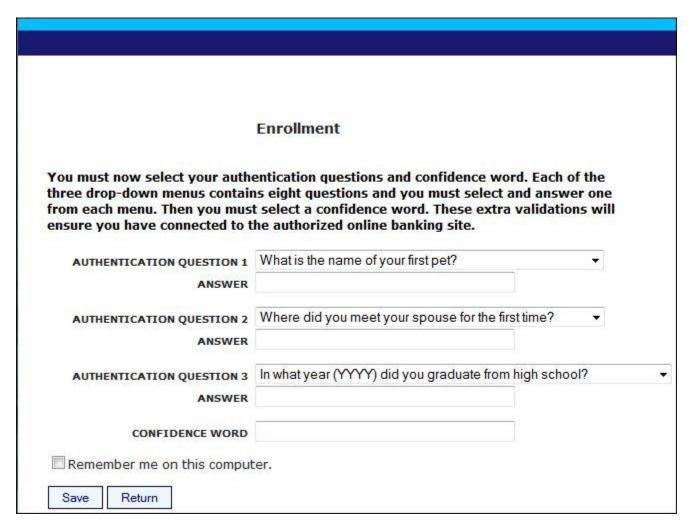


5. After pressing 'Click Here to Login', a screen will appear for you to enter your Login ID. This is your member account number. Once you have entered your Login ID, press the Login button.





6. You will be prompted to answer a series of three authentication questions and enter a "confidence word". This is a word or phrase that will show on your log-in screen to let you know that you have come to the authentic Sterling United Federal Credit Union online banking site. Please note that answers to your authentication questions are case sensitive.



<u>Remember me on this computer:</u> This should be selected on the primary (non public) computer the member will be accessing HB with. Going forward if you log-in from another computer, the system will prompt you to answer one of your chosen Authentication Questions to verify your identity.

After all information has been entered, press the "Save" button.

Your Confidence word has now been set. Select "Click Here to Login" to proceed to the login page where you will now see your newly chosen confidence word.

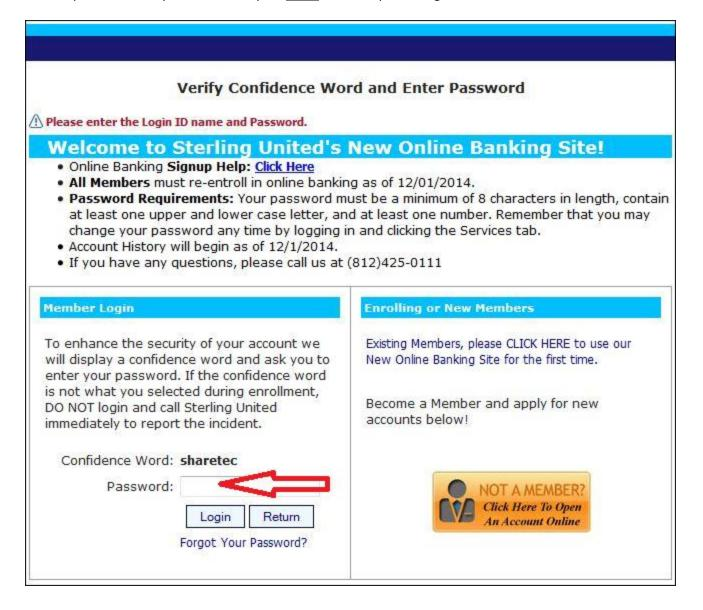


Welcome to Home Banking

Your confidence word has been set. Please store in a safe place. Click Here to Login



7. You will now be returned to the login page to verify your Confidence Word and enter your Password. Enter the password that you received in your email and then press "Login".

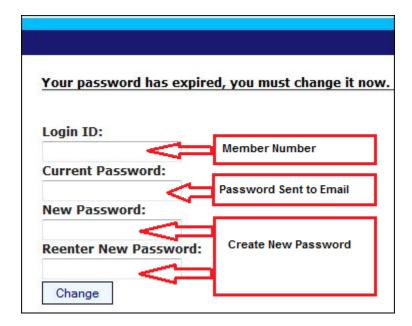




Note: If you did not select "Remember me on this computer" in a previous screen, a Security Check will be performed and you will be prompted to answer one of the questions selected above along with inputting your email address:

You are seeing this page because you have not previously used this computer to log into online banking. If this is a new computer, a new browser, or a different computer than the one you enrolled on and you feel it is a safe computer, select "Remember me on this computer".
In what year (YYYY) did you graduate from high school?
Answer
Email Address:
Remember me on this computer.
Login Return

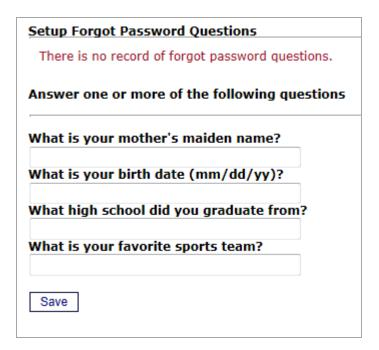
8. The next step is to select a new password. Your password must be a minimum of 8 characters in length, contain at least one upper and lower case letter, and at least one number.







9. Once you have chosen your new password, the following screen will be displayed for you to set up Forgot Password Questions. Please note that answers to these questions are case sensitive.





10. Once you have saved your answers, you will be directed to your Online Banking Account:



